# Evaluation of Protection of Critical Infrastructure in Nigeria. A Case Study of Protection of Power Facilities in Abuja

## Saladin Quadri Adigun

National Open University of Nigeria, Special Study Centre, Civil Defence Academy Sauka, Abuja, Nigeria

Doi: 10.19044/esj.2018.v14n11p80 <u>URL:http://dx.doi.org/10.19044/esj.2018.v14n11p80</u>

#### **Abstract**

This research work investigated the protection of critical infrastructure in Nigeria with special attention to electric power infrastructure within Federal Capital Territory (FCT), Abuja. The study was guided by six research questions and the instrument employed for the research was titled 'Evaluation of the Effectiveness of Protection of Critical Infrastructure' (EEPCI). The study was carried out among the consumers of electricity in three of the six Area Councils, the security personnel employed to guard as well as the workers of the power facilities called Abuja Electricity Distribution Company (AEDC) and Transmission Company of Nigeria (TCN) in the capital territory. The entire population of the study was 3,750 and this cut across the strata of the stakeholders in power industry. The data gathered were analyzed by the use of frequency, percentages and statistical mean distribution technique. Findings from the study showed that the existing protection techniques are weak, unassertive and the power companies are slow to mitigating effects of attacks on their facilities. Based on the findings, the researcher recommended that policies and equipment protection strategies be utilized by the power companies and the government. The study laid emphasis on establishment of community anti-crime group and provision of free toll hotline for emergency purposes. Furthermore, the penalty for damages to power facilities was recommended to be stiffer and the security should be empowered to excel in their profession.

**Keywords:** Protection; effectiveness, critical infrastructure; evaluation, power facilities; Electricity Company

#### Introduction

Effective protection of power infrastructural facilities is panacea to nation's security, economic vitality, public health and safety. The central goal

of effective protection of critical infrastructural facilities is therefore to secure, prevent, neutralize or mitigate the effects of accidental or deliberate efforts by terrorists plan to destroy, incapacitate or exploit the facilities. When these infrastructural facilities are safe and effective then development is assured. Ola, (2010) was of the opinion that sustainable development is attainable with solid infrastructural base. Availability of critical infrastructure for public usage is susceptible to natural and man-made attacks. Badiora and Obadiora (2011) were of the opinion that deficit in supply of infrastructure is actually worsened by man-made activities and there is need to plan for protection.

Protection of infrastructure may include building resiliency around the facility, installing security systems and initiating counter measures (Janes 2014). In the global United Nations Development Programmes' (UNDP) Human Development Index ranking (HDI) of 2004, 2005, 2006 and 2008, the National Bureau of Statistics (NBS) ranked Nigeria low because of infrastructure deficit. The establishment of Nigeria Security and Civil Defence Corps (NSCDC) was therefore one of the measures to protect critical national assets and infrastructure (CNAI) and was supported by NSCDC Act 2003 and amended NSCDC Act of 2007. The Act therefore is a confirmation about the sincerity and commitment of the Federal Government to protect critical national assets and infrastructure (CNAI) in Nigeria.

Critical infrastructure on its own may include communications; emergency services; energy sector; dams; food; public services; industry; health; transport; gas; public communications, radio and television; commercial facilities; chemical and nuclear sectors.

Many facilities were classified as critical infrastructure by the Federal

Many facilities were classified as critical infrastructure by the Federal Government of Nigeria through the office of National Security Adviser (ONSA) to the President. Going by definition, the word "critical" refers to infrastructure which, if disabled or destroyed, would result in catastrophic and far reaching damage. According to European Commission, critical infrastructure was defined as an "asset or system which is essential for the maintenance of vital societal functions". The Canadian Organization for Economic and Cooperation Development (OECD) defined critical infrastructure protection has cyclical process incorporating prevention, detection, mitigation, response and recovery (OECD 2008). According to the 'Risk Management Approach' of the OECD, the best protection result is gotten when surveillance and access management to the facility is adequately implemented. At this juncture, a brief mention of the concept of protection involving crime prevention through environmental design (CPTED) has employed in this research should be explained. The concept according to (Paulsen & Robinson, 2004) involve hardening of critical infrastructure targets, deterrence, punishment of accused persons, better illumination and lighting up of targets of vandalism. Similarly,

knowing your neighbour and the use of surveillance to protect vulnerable targets as suggested by Laurence (2011) was equally applied.

The fact that energy sector has domineering influence to upshot the deliverables from all other critical infrastructure accounts for it vulnerability; and it is important to note that production and supply of electrical energy relies on complex system which includes but not limited to gas pipelines, flow stations and refineries where Oil and Gas is the source of fuel. When it comes to transmission of the generated energy, attention is shifted to electrical energy pylons, tower member, Injection stations and substations.

Electrical power facility as a critical infrastructure in Nigeria was

Electrical power facility as a critical infrastructure in Nigeria was divided into Power Generating, Transmission and Distribution sections. Although there are many Steam-Power Generating Stations, Gas-Power Generating Stations and Hydro Power Stations, but there exist one transmission company known as Transmission Company of Nigeria (TCN) and eleven Power Distribution Companies in the country. All these companies are privately owned except the Transmission Company of Nigeria (TCN).

In *protecting* critical *infrastructure*, the responsibility for setting goals rests primarily with the government, but the implementation of steps to reduce the vulnerability of privately owned and corporate assets depends primarily on private-sector knowledge and action.

### Statement of the problem

Electricity is the most vital of the critical infrastructure and key resources that support our society. It is the over-all cure for economic helplessness and solution to security of businesses, properties, public and private life. Electricity is so important but its generation and transmission in Nigeria cannot be guaranteed for the fact that it is constantly under attack while its distribution is regularly vandalized. By the same token when considering the users' end, energy theft is continuously being witnessed and all these put together give rise to irregular power supply, jeopardizing ease of doing business and the concomitant effect is hardship and inconveniences to the entire populace. The purpose of this study therefore is to investigate the energy sector as a subdivision of critical national assets and infrastructure and evaluate how it is being protected in Nigeria.

### **Specific Objective**

The significant influence of energy sector on all other sectors makes it the most vulnerable subdivision of critical infrastructure, in the light of this, the core objective of this study is to investigate and evaluate the effectiveness of protection of electrical power facilities in Federal Capital Territory (FCT) Abuja.

### **Objectives of the Study**

The main objectives of the study are examined under the followings:

- To investigate the method of protection being used and the effectiveness of the protection technique employed by Electricity Power Company in FCT.
   To ascertain the level of support of the host community in protection of
- power facilities within their environment.
- To examine the level of commitment of the staff of Electricity Power Company toward securing the company's facilities in FCT.
   To discover the effectiveness of the retributive laws and court verdicts
- meant to protect power facilities from vandalism.

  5. To determine the level of preparedness of FCT security personnel in mitigating the effects of attacks on power facilities?

  6. To investigate the level of protection against vandalism in government
- owned Transmission Company.

### **Research Questions**

- The study was guided by the following research questions:

  1. How effective is the protection technique employed to safe guard power facilities of the Power Companies in FCT?
- Are the community people in FCT willing to support in protecting power 2. facilities?
- How much support do the staff of electricity Power Company offer to the
- protection of power facilities in FCT?

  4. Are the court verdicts, laws and terms of convictions helpful in curtailing attacks on power facilities in FCT?
- 5. What is the level of preparedness of security personnel to mitigate the effect of attacks on power facilities in FCT?
- 6. How effective is the existing vandalism protection technique on the power transmission facilities within FCT?

## Research Methodology

The researcher employed a descriptive research method to analyze and solve the research problems (Kothari 2004). The principles of Crime Prevention through Environmental Design (CPTED) as suggested by David (2011) was adopted and reflected in the composition of the questionnaires. Subheadings under research methodology are hereby explained in the order below: Population of the Study, Sampling and Sampling Procedure, and Research Instrument. Others are discussed under Findings, Discussions and Recommendations.

### **Population of the Study**

The respondents of this study were consumers and power company workers from six power distribution Business Areas of coverage, three Injection Sub Stations, three Distribution Cash offices, and one Regional office. Others are two Private Guard companies and armed security personnel on guard.

### **Sampling and Sampling Procedure**

Random sampling method was employed in selecting the respondents to ease the complexity of dealing with over three thousand participants. For the purpose of this study, there were three (3) zones called area councils and from each there were five (5) respondents who were randomly selected from the power company distribution and transmission offices, ten (10) consumers of electricity supply from each area council and ten (10) respondents from security arena were selected from each of the three (3) Area Councils identified for this project. The gathered data were collated, statistically analyzed and interpreted.

#### Research Instrument

The research instrument used for collection of data in this study was 'Evaluation of the Effectiveness of Protection of Critical Infrastructure' (EEPCI). The research instrument employed was questionnaire having four sections 'A', 'B', 'C', and 'D'. There were fifty (50) numbers of structured questionnaires in all the sections. It should be noted that section 'B' was further divided into parts 1,2,3,4 and 5.

### Findings and Discussion Research Question One

How effective is the protection technique employed to safe guard the power facilities of Power Companies in FCT working?

Table 4.3.1 Responses on protection techniques in FCT

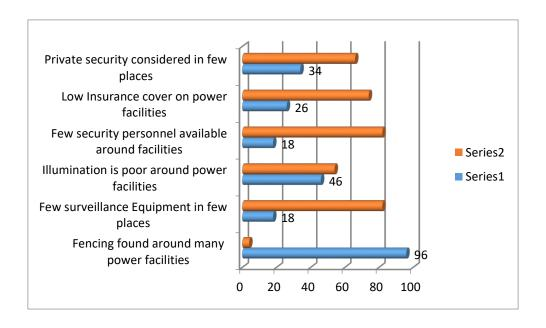
S/N	Questions	To	tal	Perce	ntage
		Responses		Responses	
		Yes	No	%	%No
				Yes	
1	Is it true that fencing and restricting access	48	2	96	4
	to power facilities within FCT is protecting				
	this equipment?				
2	Do you agree that there exists surveillance	9	41	18	82
	equipment on power facilities in your area?				
3	Do you agree that there is good illumination	23	27	46	54
	surrounding power facilities located in your area?				
4	Is it true that armed security personnel are	9	41	18	82
	on ground to protect power facilities in your				
	area?				
5	Do you agree that the electricity power equipment in	13	36	26	74
	your area is covered by Insurance bond?				
6	Will you agree that there are private vigilante	17	33	34	66
	security personnel protecting power facilities in your				
	area?				
	Aggregate percentage in support			39.67	

Source: Field survey 2018

Using the above table 4.3.1 and the corresponding graphical representation below for interpretation, the protection technique pattern showed that fencing and access control to power facilities in FCT is reasonably high with 96% but the use of surveillance equipment is extremely poor having 18%. Lighting and illumination around power facilities in FCT was found to be poor with 46% while the presence of security to guard the equipment is equally low for optimum protection. The result equally identified quite low level of private security personnel involvement at the community base stations in provision of secondary protection around power facilities. Generally therefore, the existing protection technique around power facilities in FCT is about 39.67% which is grossly inadequate.

Graph 4.3.1 Responses on protection technique pattern in FCT

S/N	A	В %	C %
1	Fencing found around many power facilities	96	4
2	Few surveillance Equipment in few places	18	82
3	Illumination is poor around power facilities	46	54
4	Few security personnel available around facilities	18	82
5	Low Insurance cover on power facilities	26	74
6	Private security considered in few places	34	66



#### **Research Question Two**

Are the community people in FCT willing to support in protecting power facilities?

Table 4.3.2 Community protection support level in FCT

S/N	Questions	Total		Percentage	
		Respo	onses	Respo	nses
		Yes	No	% Yes	%No
1	Do you agree that everybody in this area is seriously	33	17	66	34
	watching to protect the power facility in this area?				34
2	In this community, do we have private Vigilante group	14	36	28	72
	protecting the power facilities?				12
3	Can you support and contribute in paying the vigilante	33	16	66	34
	protecting power facilities in your community?				34
4	Do you agree that the jobless in this community are	25	25	50	50
	willing to be volunteers protecting power facilities?				30
5	Has this community ever repair and maintain power	39	11	78	22
	facility on behalf of the Power Company?				22
6	Will you agree to volunteer information to expose	43	7	86	14
	security threats to power facilities?				14
	Aggregate percentage in support			62.33	

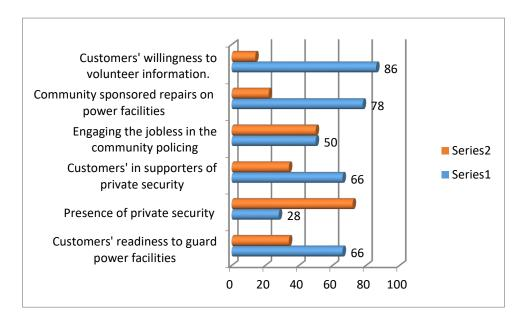
Source: Field survey 2018

From the table values above in 4.3.2, it showed that 66% of the FCT people are sensitive to the safety of power facility and equal numbers of people are ready to contribute to financing the issue of private security guard on the equipment. Low percentage of power consumers up to 28 % are ready to contribute to better the functionality of power facilities while many prefer a more serious community guard to earn their support. It was equally revealed from the graph 4:3:2 below that 50% of FCT members supported the idea of employing the jobless in their community to guard the vulnerable power facilities. The study showed that 86% are prepared to volunteer information to expose security threat to power facilities.

Deduction from the above analysis showed that in total the FCT community people preparedness to support the protection of power facilities in their domain is as high as 62.33%.

Graph 4.3.2 Community protection support level in FCT

S/N	A	В %	C%
1	Customers' readiness to guard power facilities	66	34
2	Presence of private security	28	72
3	Customers' in supporters of private security	66	34
4	Engaging the jobless in the community policing	50	50
5	Community sponsored repairs on power facilities	78	22
6	Customers' willingness to volunteer information.	86	14



### **Research Question Three**

How much support do the staff of electricity Power Company offer to the protection of power facilities in FCT?

Table 4.3.3 Staff commitment to protection of power facilities in FCT

S/N	Questions	Total		Percentage	
3/1	Questions				_
		Responses		Responses	
		Yes	No	% Yes	%No
1	Do you agree that security experts of this company has				
	robust protection plan against internal and external	22	25	46.81	53.19
	vandalism?				
2	Do you agree that power company staffs' are	21	28	42.86	57.14
	committed to protect the company facilities?			42.00	31.14
3	Do you agree that staffs of power companies	36	13	73.47	26.53
	compromise to sabotage and benefit themselves?			13.41	20.33
4	Do you agree that power facility staff uses substandard	24	24	50.00	50.00
	spare parts to cut corners which endangers protection?			50.00	30.00
5	Is the power facility endangered when				
	Distribution Company demand payment	33	17		
	for energy it did not evacuate to the			66.00	34.00
	customers?				
6	As a staff and a consumer of electricity, would you	9	40		
	agree that staffs of power companies are faithful			22.50	77.50
	ambassadors?				
	Aggregate percentage in support			50.27	

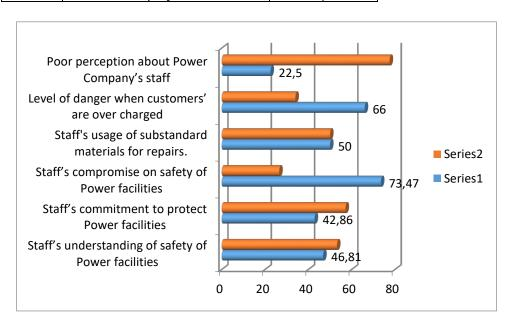
Source: Field survey 2018

As revealed from the responses in table 4.3.3 and subsequently the corresponding graphical representation below, it has been shown that 46.81% recorded was an indication that Power Company security experts in FCT do not have up to half of what it takes for a robust protection plan against internal and external aggressions. There is high value of 73.47% showing the compromise level of Power Company staffs and that their commitment to work is 26.53%.

The deduction from the above showed that the staffs of electricity Power Company can only offer 50.2% to support their employer in protecting power facilities.

Graph 4.3.3 Staff commitment to protection of power facilities in FCT

S/N	A	В %	C %
1	Staff's understanding of safety of Power facilities	46.81	53.19
2	Staff's commitment to protect Power facilities	42.86	57.14
3	Staff's compromise on safety of Power facilities	73.47	26.53
4	Staff's usage of substandard materials for repairs.	50	50
5	Level of danger when customers' are over charged	66	34
6	Poor perception about Power Company's staff	22.5	77.5



#### **Research Question Four**

Are the court verdicts, laws and terms of convictions helpful in curtailing attacks on power facilities in FCT?

Table 4.3.4 Effects of Court verdicts in power facility protection

S/N	Questions	Total Responses		Percentage Responses	
		Yes	No	% Yes	%No
1	Do you agree that the existing court verdicts on vandalism adequately match the gravity of the crime committed?	17	33	34.00	66.00
2	Do you agree that lack of speedy trial of cases of damages to power facilities undermines protection of power facilities?	33	17	66.00	34.00
3	Do you agree that it is always difficult getting high courts judges assigned to vandalism cases?	19	30	38.78	61.22
4	Do you agree that possession of copper should be regarded as criminal offence just to protect copper material on power facilities?	35	15	70.00	30.00
5	The options of fine on vandalism cases are truly meagre; do you agree that this penalty should be amended?	45	5	90.00	10.00
6	Do you agree that stiffer penalty verdicts can discourage further attack on power facilities?	48	2	96.00	4.00
	Aggregate percentage in support			60.46	

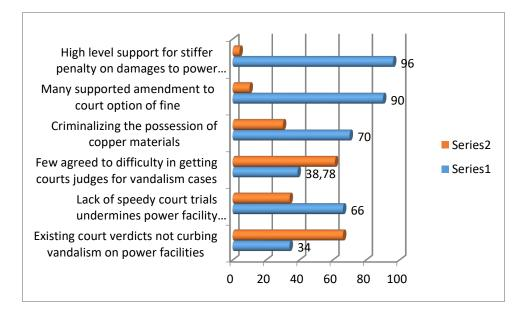
Source: Field survey 2018

In the table 4.3.4 as shown above, the low value of 34% indicated level of insignificance of court verdicts in curbing damages and vandalism on power facilities around FCT Abuja. Many respondents up to 66% were of the opinion that accelerated court trial if applied against vandals is a better antidote to vandalism on power facilities but the chance of getting high court judge is as slim as 38.78%. High percentage of 70% from the respondents agreed with the court to criminalize possession of copper material and that option of fine in court cases should be made tougher with a vote of 90% if at all it cannot be abrogated.

In conclusion, it can be deduced that with the average value of 60.46% for existing court verdicts, laws and terms of convictions are achieving the desired result of curtailing attacks on power facilities in FCT

Graph 4.3.4 Effects of Court verdicts in power facility protection
--

S/N	A	В %	C %
1	Existing court verdicts not curbing vandalism on power facilities	34	66
2	Lack of speedy court trials undermines power facility protection.	66	34
3	Few agreed to difficulty in getting courts judges for vandalism cases	38.8	61.22
4	Criminalizing the possession of copper materials	70	30
5	Many supported amendment to court option of fine	90	10
6	High level support for stiffer penalty on damages to power facilities	96	4



## **Research Question Five**

What is the level of preparedness of security personnel to mitigate the effects of attacks on power facilities in FCT?

Table 4.3.5 Effects of optimum provision of tools of trade in power facility protections.

S/N	Questions	Total		Percentage	
	-	Responses		Resp	onses
		Yes No		%	%No
				Yes	
1	Do you think the presence of armed personnel reduces	39	11	78.00	22.00
	attack on power facilities?				
2	Do you agree that security officers respond fast to	27	23	54.00	46.00
	attacks on power facilities?				
3	Do you agree that the security personnel on power	11	39	22.44	77.56
	facilities are motivated to excel in their profession?				
4	Is the government adequately funding security	17	32	34.69	65.31
	personnel to protect power facilities as expected?				
5	Security officers' primary duty is to protect, do	45	5	90.00	10.00
	you agree that the Power Company should be				
	responsive to officers' welfare packages?				
6	Do you agree that power company should provide	41	9	82.00	18.00
	security officer with tools of trade to perform their				
	statutory duty?				
	Aggregate percentage in support			60.19	

Source: Field survey 2018

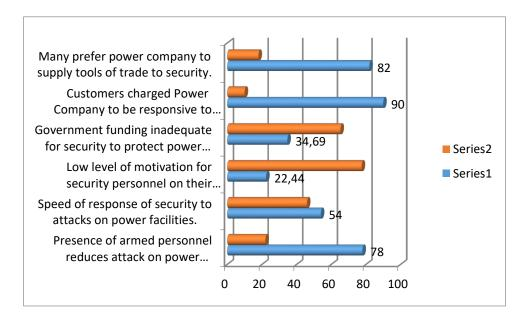
The table 4.3.5 above as well as the graphical representation below was gotten from power facility protected zone in FCT and it showed a high value of 78% in favour of reduction of attacks on facilities owing to the presence of security personnel. Also 54% showed that security personnel response was slightly above average but the low percentage of 22.44% showed that they are not adequately motivated to excel in their profession. Similarly the low percentage value of 34.69% showed that the government funding is far below average.

It was observed that many respondents in FCT up to 82% maintained that Power companies should be responsive to welfare packages of the security personnel on their facility protection.

The deduction from above showed that the level of preparedness of security personnel to mitigate the effects of attacks on power facilities in FCT is about 60.19%.

Graph 4.3.5 Effects of optimum provision of tools of trade in power facility protection	ions.
---	-------

S/N	A	В %	C %
1	Presence of armed personnel reduces attack on power facilities.	78	22
2	Speed of response of security to attacks on power facilities.	54	46
3	Low level of motivation for security personnel on their profession.	22.44	77.56
4	Government funding inadequate for security to protect power facilities.	34.69	65.31
5	Customers charged Power Company to be responsive to officers' welfare	90	10
6	Many prefer power company to supply tools of trade to security.	82	18



### **Research Question Six**

How effective is the existing vandalism protection technique on the power transmission network facilities within FCT?

Table 4.3.6 Response on protection technique of Transmission Company in FCT

S/N	Questions	Tot	al	Percentage	
	_	Responses		Responses	
		Yes	No	%	%No
				Yes	
1	Do you agree that Transmission Company of Nigeria	17	33	34.00	66.00
	(TCN) has a strong protection plan against vandalism?				
2	Does the TCN engage armed security personnel to	38	11	76.00	24.00
	guard its transmission network?				
3	Do you know if TCN is involving community people	18	32	36.00	64.00
	in its power protection awareness?				
4	Do you agree that network surveillance for	21	28	42.86	57.14
	maintenance is protecting the grid?			42.00	
5	Do you think the management of TCN should	47	3		
	therefore be responsible for the welfare of armed			94.00	6.00
	personnel deployed to their network?				
6	Do you agree that transmission of power has ever been	36	14	73.46	26.54
	sabotage for political reasons?			73.40	20.34
	Aggregate percentage in support				

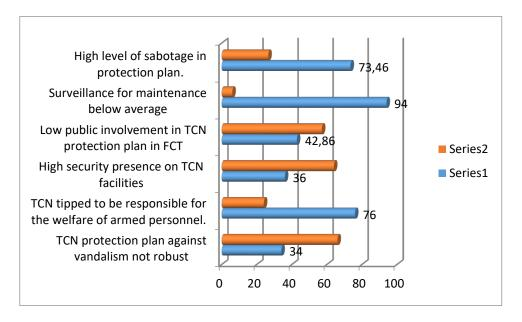
Source: Field survey 2018

Using the above table 4.3.6 and the corresponding graphical representation below for interpretation therefore, TCN protection strategy scored a low value of 34% rating despite the fact that the presence of armed personnel is as high as 76% on the facilities in FCT. The table equally gives a low value of 36% on the involvement of the community people in TCN protection strategy. Similarly a slightly below average percentage value of 42.86% on surveillance for maintenance was recorded with high level percentage of 73.46% for non-fading sabotage. Finally, the high percentage value of 94% is in support of Transmission Company to be responsive to security matters.

In conclusion, the existing vandalism protection technique on the power transmission network facilities within FCT is on the average value of 59.39% but not the best for a nation hoping to stabilize energy sector.

Graph 4.3.6 Response on protection technique of Transmission Company in FCT

S/N	A	В%	C%
1	TCN protection plan against vandalism not robust	34	66
2	TCN tipped to be responsible for the welfare of armed personnel.	76	24
3	High security presence on TCN facilities	36	64
4	Low public involvement in TCN protection plan in FCT	42.86	57.14
5	Surveillance for maintenance below average	94	6
6	High level of sabotage in protection plan.	73.46	26.54



### **Discussion and Implication of Findings**

This study revealed the presence of modest protection technique around power facilities like transformer, transformer substations, distribution network and Injection substations in FCT, but proving this inadequacy is beyond the scope of this research work. The study also made it known that the FCT community people are prepared to support the protection of power facilities in their domain, they are fully prepared to mitigate the effects of attacks on power facilities and in support of the idea of stiffer court penalties against all forms of damages to power facilities. The study further revealed that the existing vandalism protection technique on the power transmission network facilities within FCT is meek, unassertive and far below average for relying much on government and benevolence of the community and little from the company's staff. In conclusion, if we win in our mission to protect power facilities, then our growth will be certain!

#### Recommendations

This research work investigated the effectiveness of protection of critical infrastructure in Nigeria; with special reference to the protection of power facilities in Federal Capital Territory (FCT) Abuja. The study recommended equipment/system as well as policy strategic techniques in protection of power facilities. The recommended policies on strategy techniques included stiffer penalty verdicts with reference to abrogation of option of fines and criminalizing the possession of copper material. This is achievable by lobbing for amendment of these laws to prevent intentional and accidental damages to power facilities in FCT. Other policies under this category are the establishment of community anti-crime group (Phillip, Lewis and Todd 2005)

and provision of free toll hotline for emergency purposes. The combination of government security with community anti-crime group is achievable if government and the company can coordinate the relevant stake holders. Provision of functional electronic surveillance monitoring gadgets and Transformer Risk Management Insurance scheme is another policy strategy worthy of consideration. On equipment and system strategy policy, the study recommended that high capacity distribution transformers covering larger area should be replaced with numerous smaller pole mounted power transformers with a view to making vandals' access to it difficult and also that attacks on these transformers would become localized since resulting power outage would be limited to a smaller area.

#### **References:**

- 1. Badiora and Obadiora (2011). 'Graffiti vandalism of Public Facilities in schools and Colleges: International Journal of Development Studies Vol. 2 No. 3
- 2. Caleta and Shemella (2011). Counter-Terrorism challenges regarding the process of critical infrastructure protection.
- Crime Prevention 3. **David J.J (2011)** Through Environmental Design.
- 4. Kothari C.R (2004).-Research Methodology, methods and Techniques.
  5. Janes (2014) "Adopting a holistic approach to Protecting Critical (http://www.janes.com/article/39495/adopting-a-Infrastructure. holistic-approach-to- protecting-critical-infrastructure-es14e3.)

  6. Laurence W. Z (2001). Protecting infrastructure against attack.
- 7. Lucas and Leonardo (2014) Critical Infrastructure Protection: Threats, Attacks and Countermeasures.
- 8. National Bureau of Statistics (NBS) Annual Abstract of Statistics, Abuja
- 9. Ola, A.B (2010). Infrastructural Vandalism in Nigerian Cities: The Case of Osogbo, Osun State.
- 10. **Paulsen and Robinson (2004)**. 'Eyes on the Street' 11. **Phillip, Lewis, Todd and Erwann (2005)**. The Challenge of Protecting Critical Infrastructure.

#### **Retrieval online links:**

- 12. https://ec.europa.eu/home-affairs/what-we-do/policies/crisis-and-terrorism/critical-infrastructure. Retrieved on 4<sup>th</sup> March 2018
   13. www.oecd.org/daf/investment/statistics. Retrieved on 19<sup>th</sup> March
- 2018.